

BRIGHT IDEAS FOR BEAUTIFUL KITCHENS



WE ARE A STRONG PARTNER FOR YOUR BUSINESS. KESSEBÖHMER

KESSEBÖHMER -



The name Kesseböhmer stands for innovative solutions and a powerful blend of design, function and quality. Today the Kesseböhmer group is still owned and managed by the current generation of the founding family.

Our core competence is in metal processing. We work with wire, flat band and tubing and our products are finished in our in-house electroplating and powder-coating facilities. Strong customer orientation has helped us to achieve and maintain our position as the leading supplier of functional fittings for kitchen units.

We supply elegant, high quality solutions for brilliantly organised kitchen storage. Our solutions help end users to make best use of available space and to streamline work processes. These benefits are strong selling points for kitchens.

In addition, kitchen manufacturers and kitchen fitters profit from the simplified assembly and easy adjustment of our pull-outs and other fittings. Many of our products are assembled without tools using snap-on connections. It saves time and ensures that the end result meets the highest standards.

Kesseböhmer has a high level of vertical integration, with all production processes in-house. We also engineer and build key elements of our production machinery and tooling.

This strategy cuts development time from a new idea to a quality product:

Functions that delight. Designs that impress.

Quality that sets standards.



PRODUCT SELECTION GUIDE

CABINET WIDTHS						HAN- DED TRAY STYLE													
	150 mm	200 mm	250 mm	300 mm	400 mm	450 mm	600 mm	900 mm	1000 mm	1200 mm	Handed	Unhanded	ARENA pure Anthracite	ARENA Plus Chrome	ARENA Plus Anthracite	Style Chrome	Style Anthracite	YouBoxx	K-Line
Tall Units																			
CONVOY Premio																			
CONVOY Lavido											П								
DISPENSA VVS																			
No. 15 V-X																			
TANDEM Depot (1100 mm)																			
TANDEM Depot (1700 mm)																			
TANDEM side																			
MiO Applications																			
TurnMotion II																			
CORNER STORAGE																			
LeMans II																			
LeMans II HighBoard																			
MagicCorner																			
Revo 90																			
BASE UNIT PULL-OU	T																		
No.15 Bottle Pull out																			
No.15 Towel Pull out																			
COMFORT II												П							
cookingAgent																			
DISPENSA Junior slim																			
K-LINE base																			
PORTERO																			
WALL UNIT STORAG	Ε																		
iMove																			

TALL CABINETS PERFECT STORAGE

On the way up. In today's kitchens, highboards are planned either as a block or as self-contained units. Often this strikingly modern unit is where you will find the technology.

CORNER CABINETS EASILY LOADED FROM THE TOP

Thanks to Kesseböhmer, corner units have taken a turn for the better. They are now firmly established as classic storage areas in a kitchen plan.

GOOD IDEAS FIT IN EVERYWHERE BASE CABINETS

To make intelligent use of the whole width of a kitchen, you need a fitting that moves the stored items out in front of the cabinet – so that you have a clear view and easy access.







MiO MY INTELLIGENT ORGANIZATION

Creating a system that is right for any size of room requires creative flexibility in planning and an innovative look – with functionality and style that is right for any area of your home, even wet rooms.



ACCESSORIES & SPECIALS

THE ABILITY TO ORGANIZE

Creating a system that is right for any size of room requires creative flexibility in planning and an innovative look – with functionality and style that is right for any area of your home, even wet rooms.



06 Product Selection Guide

O8 Function & Operation
ARENA, SoftSTOPP,
SoftSTOPPplus &
SoftSTOPPpro,
Synchromatic, ClickFixx

20 Tall Cabinets
Perfect storage

52 Corner Cabinets
Easily loaded from the top

66 Base Cabinets
Good ideas fit in everywhere

82 MiO
My intelligent organization

88 Accessories & Specials
Design creates order

113 K-Line
Solutions for the utility room

130 Quality and Environment



ARENA style

FINE DESIGN AND PERFECT WORKMANSHIP

– KESSEBÖHMER ———

People choosing a new kitchen set a high priority on attractive design – also for the interior fittings – as an important purchase criterion. This means that function and optics should blend in a homogenous whole, the interior fittings must harmonise with the overall kitchen design.

Our design ARENA style design is used throughout – in larder pull-outs, and in corner, base and wall units. It combines optimal functionality and elegant optics with maximum space utilisation – thanks to the railing being attached to the outer edge of the tray.






ARENA pure

INDIVIDUALITY WITH CONCEPT

— KESSEBÖHMER ———



THE NAME ARENA PURE SAYS IT ALL: the puristic, self-contained design of the new tray in the ARENA family is the perfect accompaniment to linear and contemporary yet homely kitchen architecture and the trend towards minimalistic frame designs.

The railing height corresponds to that in the ARENA-style tray to create the perfect frame for the storage items. The powder-coated aluminium railing promises effortlessness alongside Kesseböhmer's consistently high standards for load-bearing capacity thanks to the tried-and-tested ARENA adhesive technology between the wooden base and metal railing.

ARENA plus anti-slip coating – WELCOME TO THE QUIET KITCHEN

KESSEBÖHMER -



Kesseböhmer developed the special ARENA plus coating which prevents pots and pans, crockery and groceries slipping and sliding when a pull-out is opened or a carousel turned. All ARENA trays are supplied with the optional anti-slip coating.









SoftSTOPP, SoftSTOPPplus & SoftSTOPPpro – GENTLE DECELERATION AND NOISELESS CLOSING

----- KESSEBÖHMER -----







SoftSTOPP, SoftSTOPPplus & SoftSTOPPpro

provide the best combination as a high-performance damping system for cabinets designed to take high loads.

The SoftSTOPP range harmonizes movement sequences.

SoftSTOPP delivers damped closing.

SoftSTOPPplus delivers damped closing plus self-closing.

SoftSTOPPpro delivers damped opening.







Your benefits in brief:

- more flexibility and ease-of-use in the kitchen
- the only larder pull-out with Synchromatic




Synchromatic: THE NEW STANDARD FOR PERFECT CLOSING IN A BUSY KITCHEN

KESSEBÖHMER

This innovative synchronization system makes sure that the segments of the runner always automatically line up in "zero" position – regardless of whether the pull-out is opened fully or partially. Closing will always be optimal.

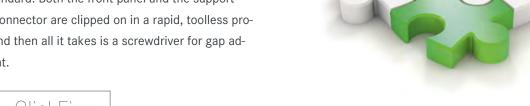




ClickFixx: MAKING ASSEMBLY FASTER AND SIMPLER

– 🖪 KESSEBÖHMER –

It is simple and fast. The new ClickFixx system for CONVOY, DISPENSA, LeMans II, MagicCorner, REVO 90° and FREElift cuts assembly time and guarantees a high standard. Both the front panel and the support frame connector are clipped on in a rapid, toolless process! And then all it takes is a screwdriver for gap adjustment.







ClickFixx for DISPENSA



ClickFixx for MagicCorner





ClickFixx for LeMans II

ClickFixx for CONVOY





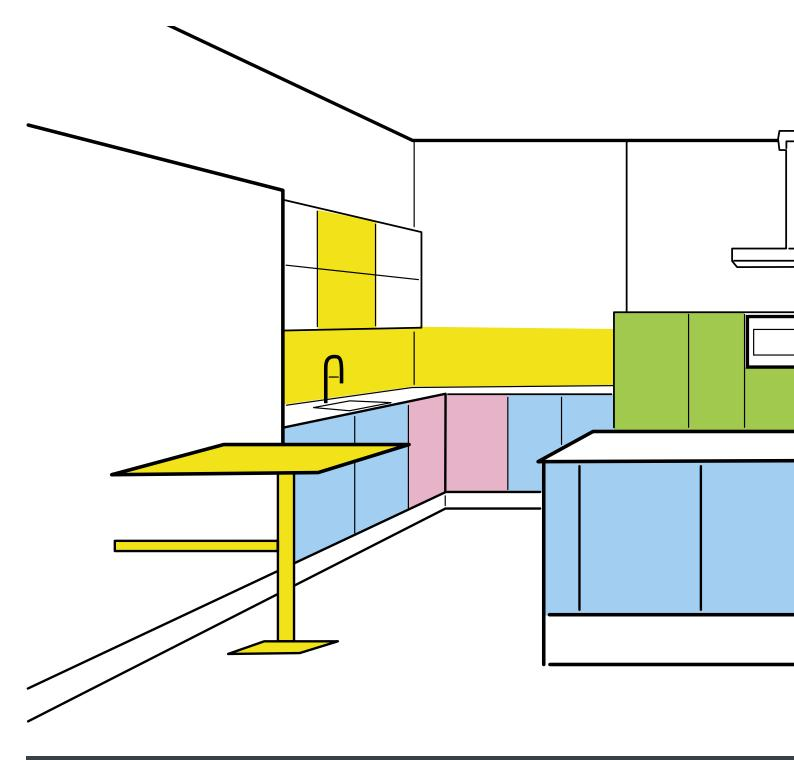
ClickFixx for DISPENSA junior III



ClickFixx for FREElift

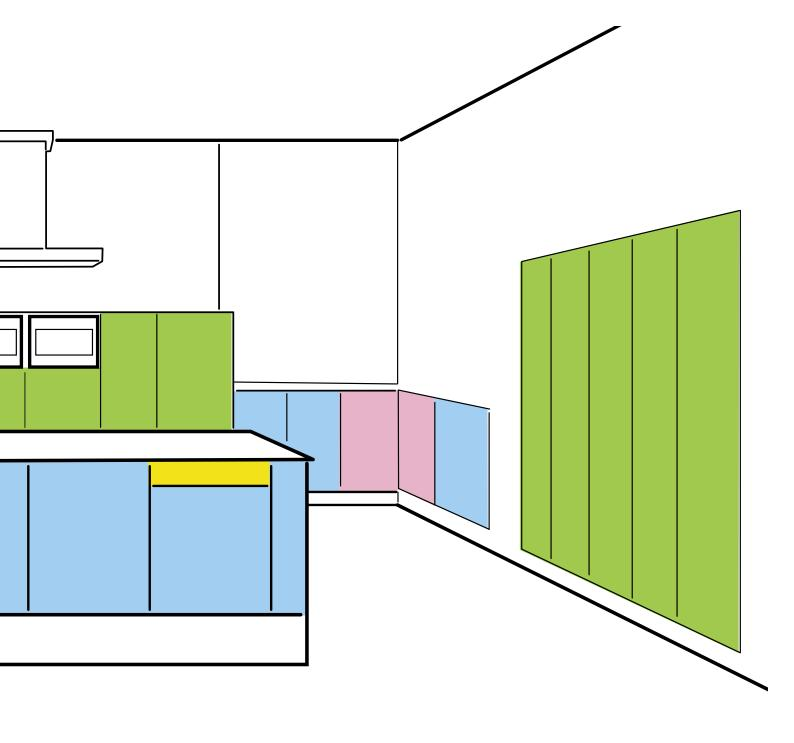


ClickFixx for No. 15



JJ KESSEBÖHMER PRODUCTS

Quality is and will always remain the investment with the highest returns.



Clever Storage – A specialist in every cupboard. A cupboard is rarely just a cupboard – certainly not in the kitchen! Content-specific fittings, exactly matched to the contents, are the best solution: for your pots and pans, glasses and plates, and naturally your groceries! A well-organised stock of dry foods is the best recipe for planning and cooking great meals. Clever Storage is an approach which ensures that, in your kitchen, there is a place for everything – well-organised and easy to find and retrieve. It is the perfect combination of the practical and the stylish – and it saves space and time. See for yourself!



Tall Cabinets

Corner Cabinets

Base Cabinets

Accessories & Specials

Wardrobe Accessories



JJ KESSEBÖHMER TALL CABINETS



On the way up. In today's kitchens, highboards are planned either as a block or as self-contained units. Often this strikingly modern unit is where you will find the technology focus and also the central food storage in the kitchen.

Oven, steam oven and microwave can all be integrated in a highboard block, as can the food storage "mixed double" – the refrigerator and grocery cupboard.





CONVOY – MAKES DREAMS COME TRUE

– **E** KESSEBÖHMER –



Groceries must be stored so that individual items can be located and retrieved easily



Fresh food need to be kept cool



Mixed double: FRIDGE + LARDER UNIT

KESSEBÖHMER -

The CONVOY from Kesseböhmer provides space enough to store all the groceries for a household in one centrally positioned unit with a very small footprint. A light touch moves the entire contents out in front of the unit – for a clear view from either side and very fast access. It makes kitchen work much easier, it saves time and effort and it avoids the risk of items being forgotten at the back of a cupboard.

Together the fridge + CONVOY create a complete storage centre in a contemporary fitted kitchen. Accessible 24 hours a day, 7 days a week.





fridge :



CONVOY Lavido WILL WIN HEARTS WITH STRAIGHTFORWARD AND OPEN APPROACH

KESSEBÖHMER

The **CONVOY Lavido** makes a great impression. CONVOY Lavido is a storage system "made for life" because of its multiple uses – in contemporary kitchens, in living and dining rooms and as a key element in a home office.

What is so special about the CONVOY Lavido? CONVOY Lavido is not attached to the front panel, so that it is perfect for many

different designs and applications, for example, behind sliding doors. Not only are all the contents in clear view, they are virtually "presented" to the user. Discover the many beautiful and practical details. Be inspired!










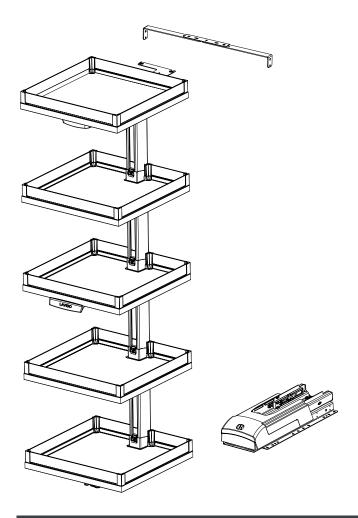




Function:







CONVOY Lavido Set

Set consisting of:

Part 1 Frame

Inside cabinet width (mm)	Cabinet width (mm)	Colour gallery/bottom Art. No.						
412	450	Chrome/Ice White Anthracite/Anthracite	280643 0005 280646 9846					
562	600	Chrome/Ice White Anthracite/Anthracite	280644 0005 280647 9846					

Inside cabinet height ≥2,000 mm

Part 2

Tray set

5 shelves, 5 accessory boxes, 1 stabilisation bar, 1 handle, 1 support angle

Part 3

Runner

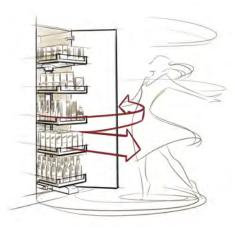
with premounted SoftSTOPPpro

Your Benefit:

- Storage solution for different front options and applications
- Can be combined with sliding doors, etc.
- Access and transparency from three sides

CONVOY Lavido is a versatile solution in many situations, apart from the kitchen.





Ultra-smooth action.
"It responds to
the lightest touch!"



CONVOY Premio: EVERYTHING IN EASY REACH

– 🖪 KESSEBÖHMER –







Extremely flexible and very good looking.

The CONVOY Premio highlights the versatility of the whole CONVOY family. The CONVOY Premio moves independently of the front panel, so that it combines perfectly with different cabinet concepts – behind sliding doors, for example.

This tall pull-out is an elegant storage solution not only for contemporary kitchens, but for wider use, for example, in dining rooms or offices. A number of intelligent details make it a high-end technical product.












Your Benefit:

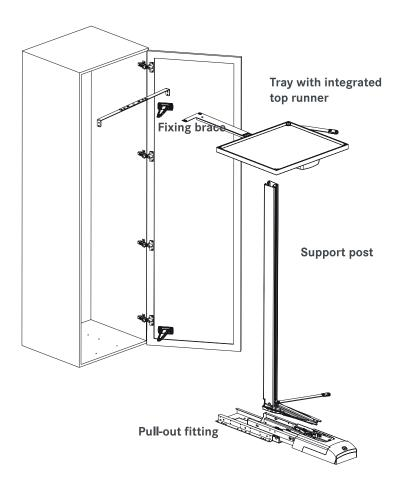
- Larder unit full-extension pull-out incl. door follower
- Opening the door pulls the fitting automatically out of the unit
- With the door open, users have instant access to all contents from 3 sides
- Only one gentle pull to move all the contents out in front
- ■Very easy action with damped

Function:





CONVOY PREMIO





Set consisting of:

Part 1

Frame (allignment left or right)

Inside cabinet width (mm)	Cabinet width (mm)	Colour gallery/bottom	Art. No.
width (IIIII)	wiatii (iiiiii)	gailery/ bottom	AIT. NO.
562 Left allignment Right allignment	600	Chrome/Ice White	280641 0005 280642 0005

Inside cabinet height ≥2,000 mm

Part 2

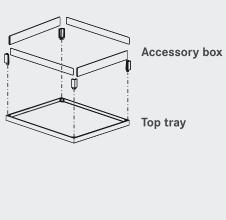
Tray set

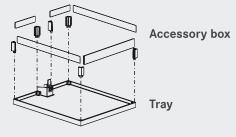
5 shelves, 5 accessory boxes, 1 follower, 1 support angle, 1 connection rod, 2 front connectors

Part 3

Runner

with premounted SoftSTOPPpro





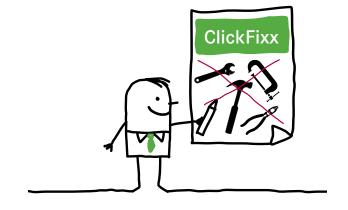




DISPENSA 90° – STORAGE FOR EASY ACCESS

KESSEBÖHMER -

Each tray or basket can be individually hung at a height to suit the contents, making DISPENSA 90° a flexible solution providing a lot of storage with a very small footprint. The entire height and width of the unit can be fully utilised. It makes best use of available space, and supports good organisation and fast access. All the contents, even on the topmost shelf, are in clear view – from either side!

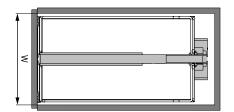


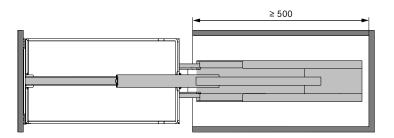


Your Benefit:

- The pull-out larder unit: Successful on the market for over 30 years
- ClickFixx toolless assembly and simple adjustment: Up to 70 % faster assembly!
- Patented Synchromatic system: Reliable function guaranteed!
- ■Transparent tray sides: Fast and easy access to contents clear visibility from top to oobbottom.
- Set components complete with runner, frame, front strips, front brackets

DISPENSA - the classic storage unit







DISPENSA 90° VVS

Set consisting of:

Part 1 Frame

Inside cabinet width (mm)	Cabinet width (mm)	Colour gallery/bottom	Art. No.
260	300	ARENA style Chrome/Ice White Anthracite/Anthracite	260062 0005 260067 9846
360	400	ARENA style Chrome/Ice White Anthracite/Anthracite	260063 0005 260068 9846
260 360	300 400	ARENA pure Anthracite/Anthracite Anthracite/Anthracite	260645 9846 260648 9846

Inside cabinet height ≥1,900-2,200 mm

Part 2

Tray set ARENA style

5 shelves

Part 3

Runner

with premounted SoftSTOPPplus and SoftSTOPPpro

eTouch (optional) 084247 7930

Utility Tray	Dimensions (mm)	Art. No.
	BxDxH	
	465 x 85 x 33,5	
	Space:	
	462 x 79	
Utility Tray Anthracite		235227 9846
Utility Tray Ice white		235227 9966







No. 15 DISPENSA: SLIM UNIT WITH PRACTICAL FUNCTIONALITY

- KESSEBÖHMER —



In some kitchen layouts, it's practical to have pull-out functionality even in very narrow highboards.

The DISPENSA V-x part extension with SoftSTOPPplus is a good basis for a larder unit function for 150 mm wide units.

No.15 DISPENSA

Set consisting of:

Part 1 Frame

Inside cabinet width (mm)		Colour gallery/bottom	Art. No.
112	150	ARENA style Chrome/Ice White	260064 0005
112	150	ARENA style Anthracie Anthracite/Anthracite	

Inside cabinet height ≥1,900-2,300 mm

Part 2 Front Bracket DISPENSA 150 mm

Part 3 Tray set ARENA style

5 shelves

Part 4
Runner
with premounted SoftSTOPPplus

Part 5 Divider ARENA style for 150 mm tray 10 pcs









eTouch


ELECTRONIC MOTION SUPPORT INTUITIVE AND RETROFITTABLE

—— KESSEBÖHMER ——

eTouch OPENS UP CUPBOARDS – AND NEW POTENTIAL. IT'S NEVER BEEN SO EASY AND ELEGANT TO OPEN STORAGE UNITS! Gentle pressure anywhere on the front panel – use your hand or even your elbow or knee – starts the fully automatic opening sequence. In any storage unit – from tall cabinet to wall unit eTouch operates smoothly with the proven Kesseböhmer pull-out and lifter technology. That's why it's also quick and straightforward to retrofit.

Depending on the fitting, the cabinets can not only be opened but also closed!

In addition to big gains in convenience and user-friendliness, eTouch offers new potential for kitchen planners. No-handle cupboards that open automatically and effortlessly are right in line with the trend for streamlined kitchen designs and smooth runs of kitchen fronts. But above all, eTouch makes kitchen work far easier day in, day out.



WITH ANY AUTOMATED PROCESS, SAFETY IS OF PARAMOUNT IMPORTANCE

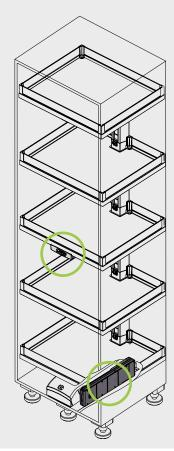
KESSEBÖHMER -

There*s no risk of a collision with the front of a second wall or base unit installed at right angles to the first, because the sensors communicate wirelessly with each other.

The fact that the eTouch system needs no reaction gap between the front panel and the carcase helps to simplify kitchen planning, for example, when highboards with different functionality stand side-by-side. eTouch works perfectly with units fitted with seals.







Product code

eTouch for CONVOY Lavido

Suitable for all CONVOY Lavido cabinet widths – can be retrofitted!
Set (consisting of handle and motor)

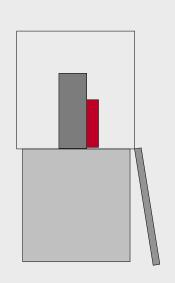
Colour code:

Grey 7930

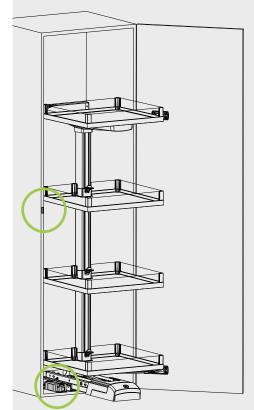
With GB/UK plug 002401 7930



Glue in place	
Battery CR 2032 3V (supplied)	
Euro 8 as per EN 60320/C8; 1.5 m cable Black	
110-240 V AC, 50/60 Hz, ≥ 2 A	
60 Watt	
<1 Watt	
388 x 48 x 100 mm (L x B X H)	
1.2 kg	
120 kg	
Grey (7930)	
CONVOY Lavido with SoftSTOPPpro and	
SoftSTOPPplus	
3 wood screws 4.5 x 100	
Beside and to right of the runner	
Full opening and closing	







eTouch+ for CONVOY Premio

Suitable for cabinet widths from 300 mm can be retrofitted! Set (consisting of motor, front sensor and adapter for front sensor assembly)

Colour code: Grey 7001

With EU-DIN plug With GB/UK plug With US/JP plug With AUS plug

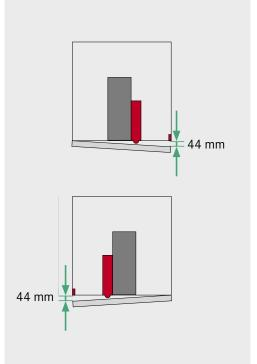


Identical to eTouch+ set for DISPENSA VVS-x

Assembly front sensor

Without adapter	Predrilled cuphole / insert (assembly aid for predrilled cuphole included)
With adapter	Screw in place / insert (3 pieces of wood screws
	3.5 x 12 included)
Power supply	Battery CR 2032 3V (supplied)

Motor	
Mains connection	Hollow plug 2.5/5.5 mm; 1.5 m cable Black
Voltage	24 VDC, ≥ 1,5 A
Rated power	30 Watt
Standby power	0.5 Watt
Dimensions	157 x 45 x 47 mm (BxDxH)
Weight	0.2 kg
Max. pull-out weight	CONVOY Premio: 120 kg
Housing colour	Grey (7001)
Product compatibility	CONVOY Premio with SoftSTOPPpro and
	SoftSTOPPplus
Assembly materials (supplied)	3 wood screws 4 x 16
Motor position	CONVOY Premio: opposite hinge side
Electrically assisted	Opening gap 44 mm



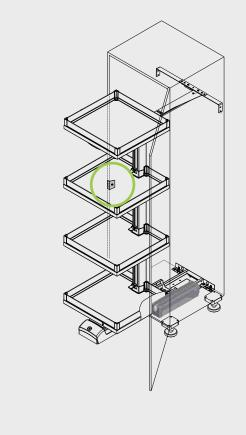


Install in predrilled cup hole so that front sensor is perfectly integrated into the carcase.



Install using adapter to take the sensor. Ideal for fronts with grip recesses





Product code

eTouch für CONVOY Premio

Electrically assisted: full opening and closing for all cabinet widths - can be retrofitted!

Set (consisting of motor, front sensor and adapter for front sensor assembly).

Identical to set for DISPENSA

with EU-DIN plug
With GB/UK plug
With US/JP plug
With AUS plug

084246 7930 084247 7930 084248 7930 084249 7930



Colour code:

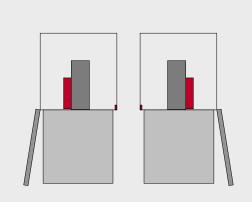
Grey 7930

Assembly front sensor

Without adapter	Predrilled cuphole / insert (assembly aid supplied)
With adapter	Screw in place / insert
Power supply	Battery CR 2032 3V (supplied)

Motor

Euro 8 as per EN 60320/C8; 1.5 m cable Black
110-240 V AC, 50/60 Hz, ≥ 2 A
60 Watt
<4 Watt
333 x 68 x 77 mm (BxDxH)
1.6 kg
CONVOY Premio: 120 kg
Grey (7930)
CONVOY Premio with SoftSTOPPpro and
SoftSTOPPplus
4 wood screws 4.5 x 75,
assembly aid
CONVOY Premio: hinge side
Opening





LET ME SHOW YOU MY STORES. TANDEM!

KESSEBÖHMER

Good storage fittings are designed with specific goals in mind. Of key importance are making the most of the available storage space, ensuring a clear overview and quick and easy access to all the contents.

These are goals where Kesseböhmer's TANDEM scores double.





Trays can be fitted at different levels

Generous storage space in the door shelf

Standard with:



anti-slip finish

Your Benefit:

- ■TANDEM depot supermarket shelf-type storage at home
- Split storage front + rear shelf units for a better overview and more transparency
- Emotional movement sequences: The front (door) shelf swings open with the door; The rear shelf is automatically drawn forward
- Same frame for left and right installation simplifies planning independent of cabinet height
- Mature, reliable runner system

TANDEM - the exclusive storage solution

TANDEM 4-tier

Set consisting of:

Part 1 Frame

Inside cabinet width (mm)		Colour gallery/bottom	Art. No.
		ARENA style	
412	450	Chrome/Ice White	260212 0005
562	600	Chrome/Ice White	260216 0005

Inside cabinet height ≥1,100 mm

Part 2 Tray set ARENA style

4 shelves

TANDEM 5-tier

Set consisting of:

Part 1 Frame

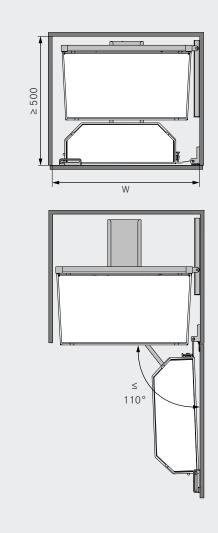
Inside cabinet width (mm)	Cabinet width (mm)	Colour gallery/bottom	Art. No.
412	450	ARENA style Chrome/Ice White Anthracite/Anthracite	235392 0005 235833 9846
562	600	Chrome/Ice White Anthracite/Anthracite	235393 0005 235834 9846
562	600	ARENA pure Anthracite/Anthracite	260866 9846

Inside cabinet height ≥1,700 mm

Part 2

Tray set ARENA style

5 shelves







Perfectly organized storage with the thoughtful range of box sizes and clever dividers

Door shelf with heightadjustable trays

STANDARD WITH:

ARENA plus Anti-slip coating

TANDEM side 4-tier

Set consisting of:

Frame + 4 shelves ARENA style

Inside cabinet width (mm)		Colour gallery/bottom	Art. No.
562	600	ARENA style Chrome/Ice White Anthracite/Anthracite	003670 0005 003646 9846

Inside cabinet height ≥1,100 mm




TANDEM side 5-tier

Set consisting of:

Frame + 5 shelves ARENA style

Inside cabinet width (mm)	Cabinet width (mm)	Colour gallery/bottom	Art. No.
562	600	ARENA style Chrome/Ice White Anthracite/Anthracite	003671 0005 003647 9846
562	600	ARENA pure Anthracite/Anthracite	003611 9846

Inside cabinet height ≥1,700 mm



push-to-open (PTO) Typ I for TANDEM side

drill-in ejector

● 17-23 N

90 Ø10

Product code 272072 7035





PERFECTLY TURNED OUT: TurnMotion II

KESSEBÖHMER

With TurnMotion II, the fitting revolves effortlessly to move any side round to face you. Each tray turns individually by 360° in either direction so that the contents on all four sides move into clear view and easy reach.

This fitting is an ultra-practical solution for storage space that is above the ergonomically accessible height. It's also perfect for the often under-utilized space above integrated appliances.

Stops on each of the four sides lock the tray temporarily in position so that items can be lifted in or out safely. TurnMotion II trays are height adjustable so that you can position them at the height you need. TurnMotion II comes ready prepared for fast, zero-error installation.

The TurnMotion II design concept puts the highest priority on quick and easy assembly and effortless, reliable operation.

The mounting strips are simply screwed onto the carcase sides. This can be done either ahead of the carcase press or later on-site while the kitchen is being installed.

The trays with the premounted support arms are then hooked securely into the mounting strips. No tools required!





TurnMotion

Turntable fitting for storage units, set consisting of:

1 tray with support arms

1 mounting strip

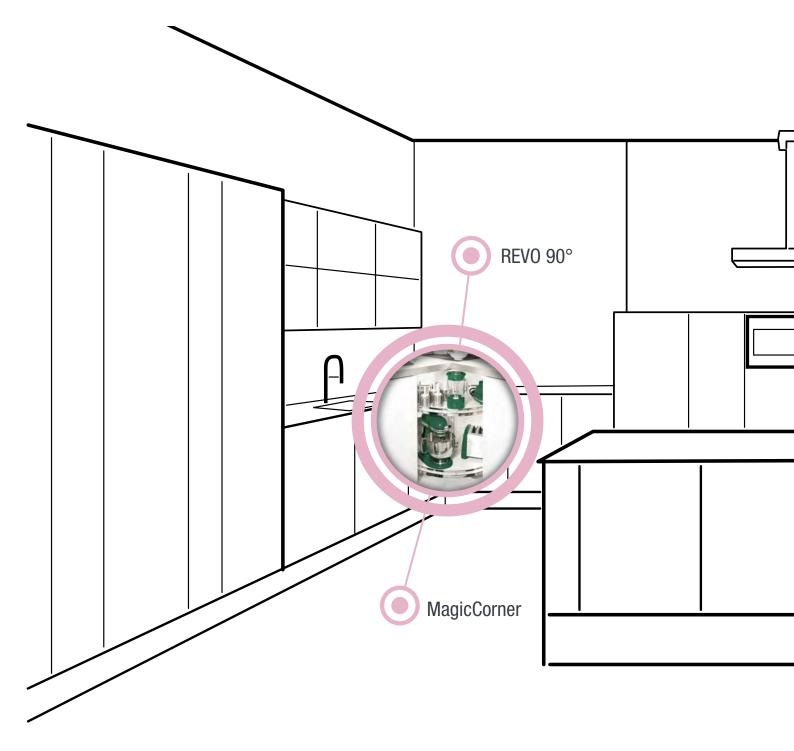
incl. screws

Cabinet width (mm)	Colour gallery/bottom	Art. No.
600	ARENA style Chrome/Ice White	236340 0005
600	Anthracite/Anthracite	236341 9846
600	ARENA pure Anthracite/Anthracite	236347 9846

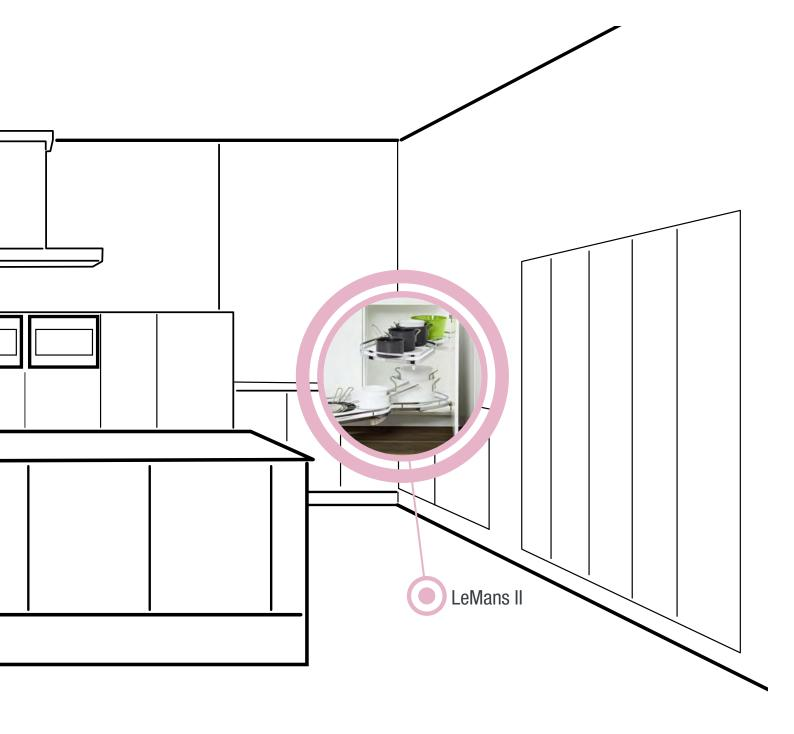
Your Benefit:

- Full access to all the contents by turning the trays.
- No need to clear away front items to reach items at the back.
- Excellent overview of all the contents.
- Well-organized thanks to a perfect overview.





KESSEBÖHMER CORNER CABINETS



Thanks to Kesseböhmer, corner units have taken a turn for the better.

They are now firmly established as classic storage areas in a kitchen plan.

A corner unit is the ideal place to store pots and pans, mixers and other kitchen equipment. And development engineers have come up with a lot of alternatives to the classic corner carousel.



OPTIMAL FUNCTIONALITY FOR FASCINATING EASE OF USE



reddot design award



PLUS X AWARD°



LeMans offers up to

%

more storage area than a base unit with pull-out drawers next to the blind corner!



WHY USING THE CORNER IS ALWAYS BETTER THAN LEAVING A BLIND CORNER

In addition, the clever design of the trays is an ideal fit for pots and pans, so that the actual, usable space increases by up to 70 %.

Customer demo: put as many pots and pans into a drawer/LeMans tray as will fit comfortably side-by-side (do not stack). Note: contents can even extend beyond the railing of a LeMans adding to space savings and flexibility. Use of the available space is clearly better and more efficient in a LeMans.



Example

Use of available space Benefit 1x saucepan Ø 25 cm 1x pan Ø 25 cm 2x saucepan Ø 15 cm 2x pans Ø 15 cm

1,688 cm²

1x saucepan Ø 25 cm 1x pan Ø 25 cm

981 cm² 100 %

→ Up to 70 % more storage space in a LeMans

LeMans II – SWINGS THE CONTENTS OUT IN FRONT

KESSEBÖHMER -

ClickFixx for ultra-easy, errorproof assembly:

With the door opened only 85°, the trays will run out completely





Newly designed fitting with height-adjustable trays

Where is the connection between the Le Mans racetrack and Kesseböhmer's LeMans intelligent corner unit solution? It is their instantly recognisable shape and function. Efficiency, innovation and high emotional content are always in the foreground.

With Kesseböhmer's LeMans II, the success story surges ahead with new features and innovations. The intelligent corner unit system is setting new standards with new engineering quality and fascinating movement sequences.





UP TO 50KG LOAD CAPACITY

LeMans is an extremely robust storage system with a load capacity of up to 25kg per tray. Damped self-closing means whisper-quiet closing even fully loaded. The patented 4-arm articulation system swings the trays out of the cabinet in a smooth and fluid movement. Users select tray heights to suit their needs and cut out wasted space. With optimal access at all times, LeMans makes perfect use of corner space!





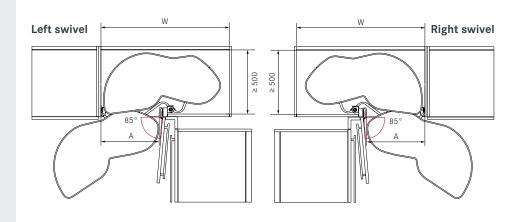
Your Benefit:

- Swinging curves: Fluid, emotion-laden, harmonious action
- Kinematics with 4 pivot points: Minimal force required for silky-smooth movements
- All stored contents swing out in front of the unit
- Easy height changes: The unit adapts to the contents
- ■Trays move independently
- Solid support arms: 25 kilo payload
- Fully functional at 85° door opening angle: Flexible planning options; No risk of handles colliding
- Multiple interfaces for the assembly process: Easy to integrate in existing production processes

LeMans II – the most elegant and effective way of designing a corner unit







LeMans II

Set consisting of:

Part 1

Frame LEFT swivel

Inside cabinet width (mm)	Tray size (mm)	Colour gallery/bottom	Art. No.
800	450	ARENA style Chrome/Ice White Anthracite/Anthracite	260571 0005 260575 9846
960	600	Chrome/Ice White Anthracite/Anthracite	260573 0005 260576 9846
800	450	ARENA pure Anthracite/Anthracite	260499 9846
960	600	Anthracite/Anthracite	260589 9846

Frame RIGHT swivel

Inside cabinet width (mm)	Tray size (mm)	Colour gallery/bottom	Art. No.
800	450	ARENA style Chrome/Ice White Anthracite/Anthracite	260570 0005 260574 9846
960	600	Chrome/Ice White Anthracite/Anthracite	260572 0005 260577 9846
800	450	ARENA pure Anthracite/Anthracite	260498 9846
960	600	Anthracite/Anthracite	260588 9846

Inside cabinet height ≥600 mm

Part 2 Tray set ARENA style

2 trays

Part 3 LeMans II Axle, height adjustable 600-750 mm with damper SoftStoppPlus



LeMans II Highboard (see photo on the opposite side)

2 sets of LeMans II are required per cabinet!

Additionally required:

LeMans II Axle for highboard 1250 mm with damper SoftStoppPlus

007943 9966





MagicCorner – A BRILLIANT SOLUTION FOR CORNER SPACE

The name says it all. Although this has less to do with magic than with cleverness and technical refinement!

MagicCorner is capable of housing two complete cabinet equipments beside each other in only one corner cabinet.

With one movement, the intelligent sliding technology simultaneously drives the front and the pullout rack into the users viewing and access area. As one would expect of Kesseböhmer, this occurs in a flowing, silent train of motion. Closing even nearly functions by itself. A small push is sufficient – then SoftSTOPP takes care of closing. Quiet and smooth.

cabinets: very good use of space

Your Benefit:

■ClickFixx – toolless assembly and simple adjustment

■ Rectangular trays for rectangular

■ Amazing technology: The opening

movement brings the front section of the unit out in front of the unit, while the back section moves forward for optimal access and ergonomics

MagicCorner – wizardry for your corner cupboard

Frame Sets ARENA style

all components in brilliant white

Alignment	set no.	
right swivel	260401 9966	
left swivel	260402 9966	

Tray Set ARENA style

Gallery bright chrome, bottom ice white with anti-slip coating

number of trays	set no.		
2+2	260400 0005		
dimensions of trays (mm)			
frontside:	295x470x75		
backside:	390x470x75		

Frame Sets ARENA style Anthracite

all components in Anthracite

Alignment	set no.	
right swivel	260409 9846	
left swivel	260408 9846	

Tray Set ARENA style Anthracite

all components in Anthracite with anti-slip coating

number of trays	set no.	
2+2	231258 9846	
dimensions of trays (mm)		
frontside:	295x470x75	
backside:	390x470x75	

Frame sets components complete with pull-out Incl. damping system SoftSTOPP. Inside cabinet hieght min. 540 mm Set components complete with mounting template Max. load capacity per rear shelf = 9 kg

Max. load capacity per front shelf = 7 kg











REVO 90°: USER-FRIENDLY CORNER UNIT SOLUTION WHERE FRONT PANELS TURN WITH THE CAROUSEL

KESSEBÖHMER -

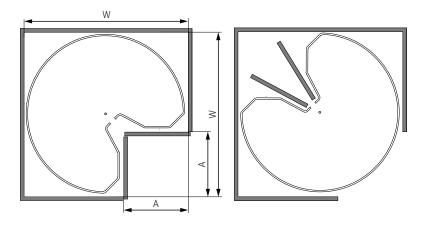
Mechanically this system is engineered to ensure a totally controlled movement sequence – the doors fold gently away, the carousel rotates smoothly, the doors close automatically. With rotational damping and REVOfit, it is a pleasure to watch.

With REVOfit, the closing speed can be adjusted quickly and toollessly. Steplessly adjustable trays let users make good use of the storage space.

Toolless axle height adjustment For use in 900 mm cabinet widths Height of ARENA trays and baskets can be changed at any time Standard with: ClickFixx **ARENADUS** anti-slip finish With REVOfit, the closing speed can be adjusted quickly

■ ■ KESSEBÖHMER CORNER CABINETS

and toollessly



Cabinet Dimension

(mm)	900
W	≥ 850
A	321-339

REVO 90

Set consisting of:

Part 1 Frame

Inside cabinet width (mm)	Cabinet width (mm)	Colour gallery/bottom	Art. No.
		ARENA style	
900	932	Chrome/Ice White	260566 0005
		Anthracite/Anthracite	260567 0005
900	932	ARENA pure Anthracite/Anthracite	260568 9846

Inside cabinet height ≥600 mm

Part 2
Tray set ARENA style

2 trays

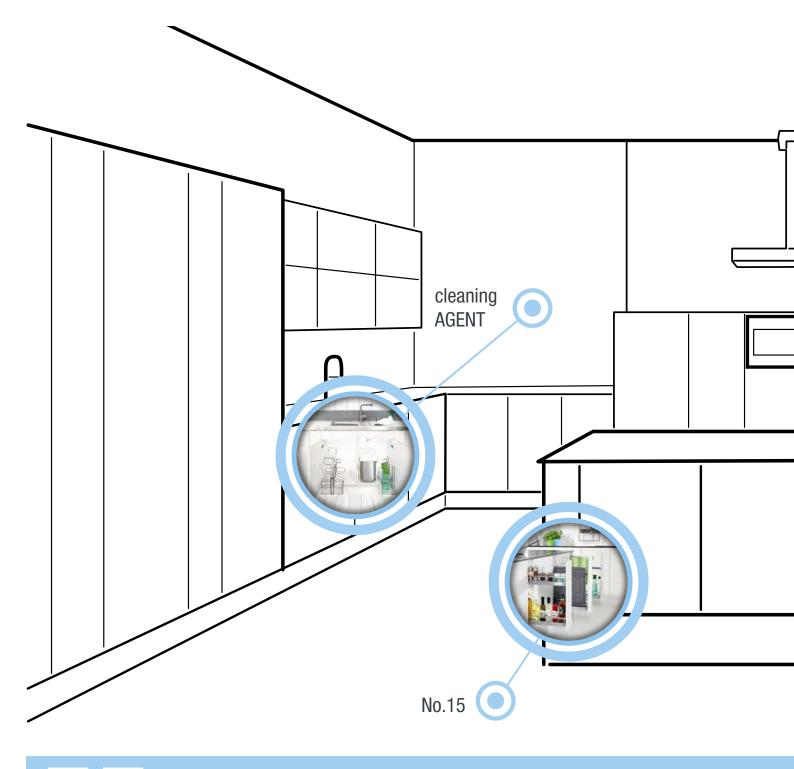
Damping system SoftStoppPlus, adjustable closing speed.

Your Benefit:

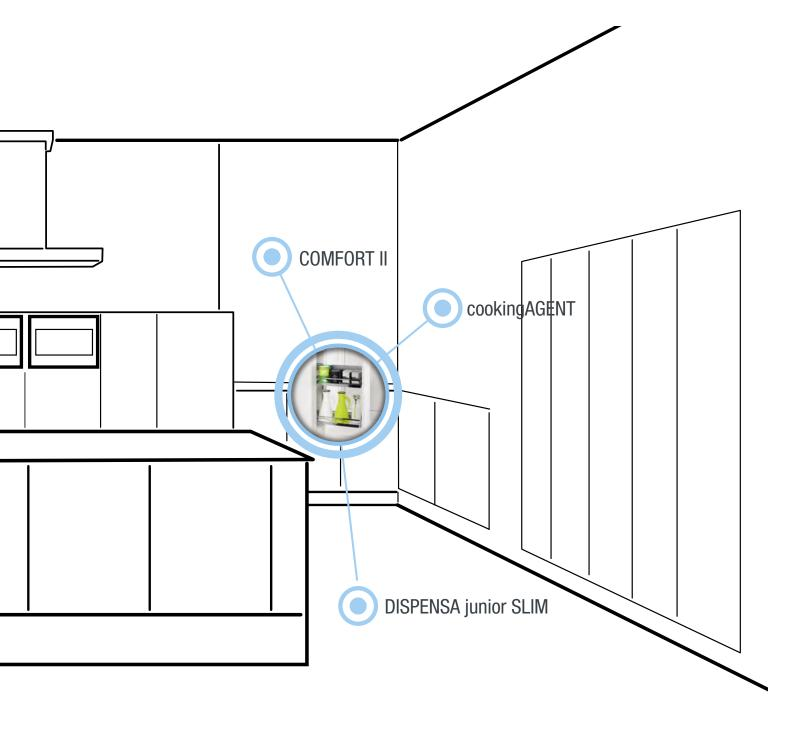
- ■The front panel slides into thecupboard as it opens
- Stepless tray height changes: Optimal use of space – ideal for tall pots and kitchen machines
- Closing speed can be customised at any time
- Simplifies planning, assembly and logistics
- Combines mature technology with innovative details
- ■Transparency thanks to rotating travs

REVO 90° – round solution for square corners





JJ KESSEBÖHMER BASE CABINETS



To make intelligent use of the whole width of a kitchen, you need a fitting that moves the stored items out in front of the cabinet – so that you have a clear view and easy access. Regardless of whether you want to store cleaning agents, a mixer, or a pressure cooker, the most practical solutions are content-specific pull-outs. They make best use of the available space and guarantee easy access.





No. 15 USE THE NARROWEST NICHES

KESSEBÖHMER —

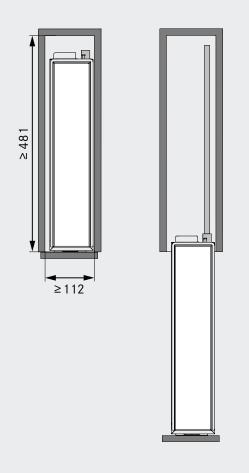
0 1 2 3 4 5 6 7 8 9 10 11 12 13 14 15

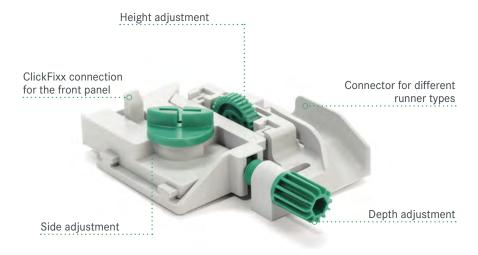
Good

ideas

fit in everywhere. With its Kesseböhmer pullouts, the No.15 cabinet is much more than just a welcome filler. When placed by

the oven, the No.15 pullouts are the convenient solution for spices or the indispensable towel. The high quality chrome equipment lends even these smallest cabinets in the kitchen that special touch of elegance.





Your Benefit:

- Larder unit solutions for carcase widths from 150 mm
- A lot of space for spices, towels and trays
- Make practical use of even narrow gaps
- A slim pull-out: Minimum width (from 112 mm) maximum flexibility
- ■3D front adjustment: Perfect gap alignment in minutes

No.15 Narrow unit - substantial benefits



No.15 - Bottle pull-out style

Set consisting of:

Part 1 Frame

Inside cabinet Cabinet Colour width (mm) width (mm) gallery/bottom Art. No. 150 233461 0005 112 Chrome/Ice White 233461 9846 Anthracite/Anthracite

Inside cabinet height ≥540 mm

No.15 - Towel pull-out style

Set consisting of:

Part 1 Frame

Inside cabinet width (mm)	Cabinet width (mm)	Colour gallery/bottom	Art. No.
112	150	Chrome/Ice White Anthracite/Anthracite	233461 0005 233461 9846

Inside cabinet height ≥590 mm



71

The high quality chrome equipment lends even these smallest cabinets in the kitchen that special touch of elegance.





COMFORT II – THE SPECIALIST IN GREAT TASTE

─ KESSEBÖHMER —

Ultra-easy ClickFixx connection between frame and runner, simple 3D fine adjustment for the front panel, absolutely smooth action, efficient use of space thanks to height-adjustable trays – that's the COMFORT II.

The compact 30-cm base unit pull-out lets users fill every centimetre and customise the pull-out to suit their special requirements. The COMFORT II is ideal for storing cooking ingredients; it provides an amazing amount of storage space plus a clear view of all the contents. The pull-out glides softly and smoothly out in front of the cabinet. Everything needed for a great meal is instantly ready to hand.

Kesseböhmer has added the option of a Utility Tray to its triedand-tested COMFORT II pull-out. The Utility Tray is the perfect
add-on for the COMFORT concept. The Utility Tray is made of a
single piece of shaped, powder-coated metal. It was designed
to be as deep as possible, but still allow a clear view and easy
access to vinegars and oils and other items stored in the lower
trays. It offers an amazing amount of storage
space to take a lot of container jars.
It's surprising how much space
there is in the pull-out and
how flexibly it can be used.



YOUR ARRAY OF SPICES AT A GLANCE

KESSEBÖHMER -



Creative cooks produce masterpieces in the kitchen, but cooking is only stress-free if all the ingredients are ready to hand. Inspired and expert use of herbs and spices rounds off a perfect dish. So why not store spice jars close to the hob? In a COMFORT II, they'll be in clear view and easy to get at, along with the vinegars, oils, mustard, sherry and sauces?

Like the familiar COMFORT trays, the new Utility Tray is simply dropped into place on the COMFORT frame.

So cooks can organise the COMFORT II just as they please.



Comfort II · 2-tier

Inside cabinet width (mm)	Cabinet width (mm)	Colour gallery/bottom	Allignment	Art. No.
193	250	ARENA style Chrome/Ice White	left right	260816 0005 260817 0005
		Anthracite/Anthracite	left right	260822 9846 260823 0005
261	300	Chrome/Ice White	left right	260820 0005 260821 0005
261	300	ARENA style Anthracite Anthracite/Anthracite	te left right	260828 9846 260829 9846

Inside cabinet height ≥590 mm

Comfort II · 3-tier

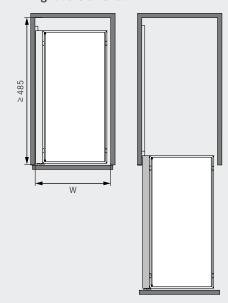
Inside cabinet width (mm)	Cabinet width (mm)	Colour gallery/bottom	Allignment	Art. No.
193	250	ARENA style Chrome/Ice White	left right	260814 0005 260818 0005
261	300	Chrome/Ice White	left right	260815 0005 260819 0005
193	250	ARENA style Anthraci Anthracite/Anthracite	te left right	260824 9846 260825 9846
261	300	Anthracite/Anthracite	left right	260826 9846 260827 9846

Inside cabinet height ≥686 mm

Utility Tray	Dimensions (mm)	Art. No.
	BxDxH	
	79 x 133 x 76	
	Space: 476 x 103	
Utility Tray Anthracite Utility Tray Ice white		015277 9846 015277 9966



Right version shown







SPENSA JUNIOR SLIM SMALL. STRONG. CLEVER. The Junior slim in the Dispensa range is a master of small recesses. Starting from a width of just 200 mm, this view of the stored goods and access from either side. The outstanding stability comes from the centrally guided fitting. Even in the smallest units, individuality is a priority. Which is why the Dispensa junior slim comes with lots of planning freedom with all the ARENA tray variations. The "everything at your fingertips" effect is rounded off intelligently by the modular YouboXx fittings. This is orderliness without searching. KESSEBÖHMER BASE CABINETS

DISPENSA junior slim

Set consisting of:

Part 1

Frame

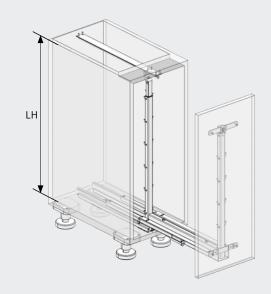
Inside cabinet height 640-728 mm

Part 2

Tray set ARENA · 2-tier

2 shelves

Inside cabinet width (mm)	Cabinet width (mm)	Colour gallery/bottom	Art. No.
		ARENA style	
162	200	Anthracite/Anthracite	260633 9846
262	300	Anthracite/Anthracite	260634 9846
362	400	Anthracite/Anthracite	260635 9846
		ARENA pure	
262	300	Anthracite/Anthracite	260646 9846



Youboxx Set 1 (optional)

Consisting of: WxDxH
2 boxes (1.0 L) 115 x 150 x 95
1 box (2.1 L) 115 x 300 x 95
2 boxes (2.0 L) 115 x 150 x 195
1 slotted knife block

2 lids

2 traverse rails

Lid and divider elements white.

005273 9966

005275 9966

Youboxx Set 3 (optional)

Consisting of:
2 boxes (1.0 L)
2 boxes (2.1 L)
2 lids
1 divider, large
2 traverse rails

WxDxH

115 x 150 x 95 115 x 300 x 95

Lid and divider elements white.



Youboxx Set 5 (optional)

Consisting of:

1 chopping board holder WxDxH
2 boxes (1.0 L) 115 x 150 x 95
1 box (2.1 L) 115 x 300 x 95
2 boxes (2.0 L) 115 x 150 x 195
1 slotted knife block

2 lids

2 traverse rails

Lid and divider elements white.







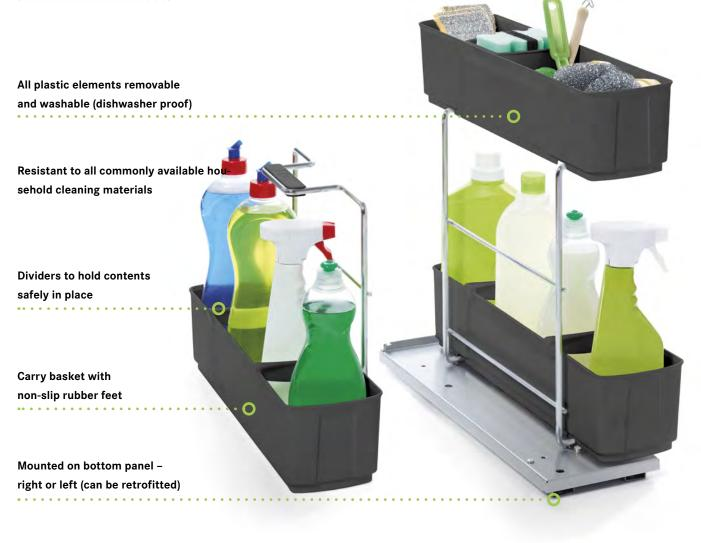
cleaningAGENT

A PRACTICAL SOLUTION, EASY TO USE AND EASY TO CLEAN

----- KESSEBÖHMER -----

TOTALLY PRACTICAL, EXTREMELY COMPACT AND MANUFACTURED TO THE HIGHEST STANDARDS. For all its compact design, cleaningAGENT has a lot of practical features and ample space for all your cleaning stuff. The top layer compartments organize sponges, brushes and other implements. Top marks for practicality: the basket with the ergonomic easy-grip handle.





cleaningAGENT

consists of:

1 system frame

1 hook-on basket with easy-grip handle

2 large containers

1 small container

6 dividers

Colour code:

 Grey/Silver
 025232 0102

 Anthracite/ Anthracite
 233962 9846

 Anthracite/ Silver
 233962 0102

Dimensions (mm) Clear installation dimensions BxDxH

298 x 480 x 480

025232 0102 233962 9846 233962 0102

Item no.





WELL-ORGANISED FOR GOOD COOKING:

cookingAGENT.

- KESSEBÖHMER

It's the modular design that makes a cookingAGENT so versatile and flexible. Users choose the elements they want – and how to organise them. cookingAGENT has space for everything – spices, oils and sauces, chopping boards, knives, even plates and bowls. It's every cook's dream – everything you

need is right where you need it as you cook. cookingAGENT is a true full-extension pull-out that moves all the contents completely out in front of the cabinet. What could be better?

interior innovation award

Winner

Streamlined wire surround, one-piece base

Modular design. Arrange and change elements.

All plastic elements dishwasher safe and detachable for easy cleaning.





Standard with:



cookingAGENT

Set consists of:

- 1 system carrier for bottom mounting
- 3 lift-out metal baskets
- 5 lift-out plastic containers
- 1 handle (for inside pull-out)
- 8 dividers
- 1 accessory bag mounting plate
- 1 accessory bag front connectors

(for pull-out front panel)

Pull-out, bottom-mounted

Dimensions (mm)

Art. No.

BxDxH

260 x 489 x 625 **237778 9846**





REDUCED TO THE MAX

THE ABILITY TO ORGANIZE





The kitchen is the culinary centre, but it's not the only part of your home that has to meet escalating demands for design, ergonomics, storage space and functionality. Creating a system that is right for any size of room requires creative flexibility in planning and an innovative look – with functionality and style that is right for any area of your home, even wet rooms.

MiO does it all. It's a system of pull-outs for base units, wardrobes, cabinets and beyond developed by Kesseböhmer that successfully blends contemporary design with optimal functionality. Modularity lets you configure custom pull-out solutions to optimize your storage.

It lets you make optimal use of your storage space, with effortless pull-out action, fantastic design and the latest technology – Designed in Germany.

FEATURES & BENEFITS:

- For carcase widths 400 to 900 mm
- High-end look with glass panorama sides as standard
- Modular organization systems for plateware, cookware and cutlery
- Organizable storage for kitchens, bathrooms and living areas
- Easy to clean and care for
- ☐ Choice of widths and heights for versatile solutions
- Modern runner technology with easy, effortless action
- balancePRO to compensate for cabinet tolerances



Mio Applications Individual, versatile and variable.



MIO BASE UNIT GOODNESS OF MIO

MY INTELLIGENT ORGANISER IN BASE UNIT TOO



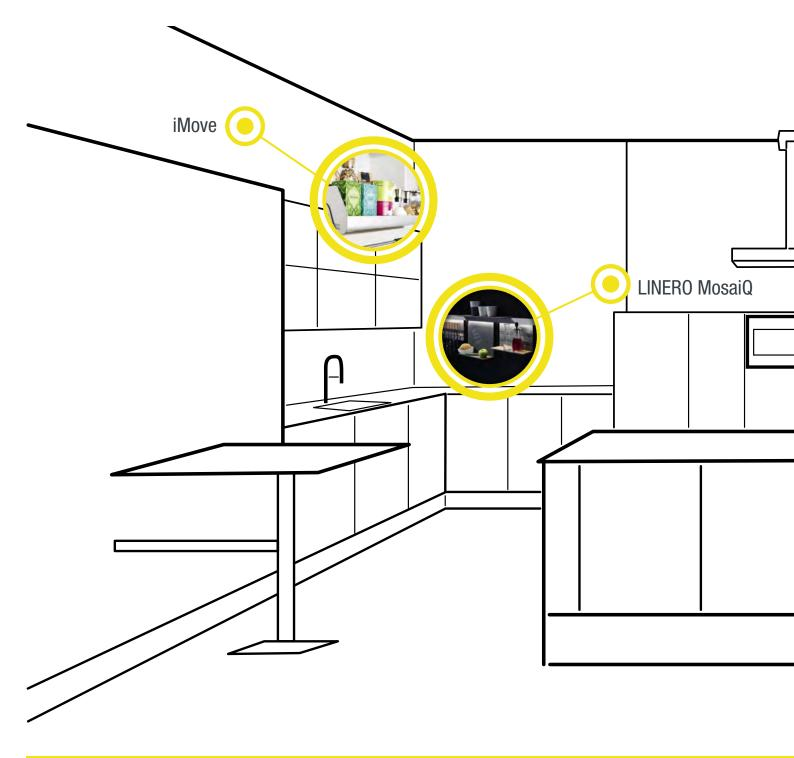
clever storage system for base cabinets width

250-450 mm, thanks to its toughened ultra clear glass sides, it provides exceptional visibility to the contents in the trays and is also a pioneer in hygienic storage as the user can clean the trays without dismantling it completely.

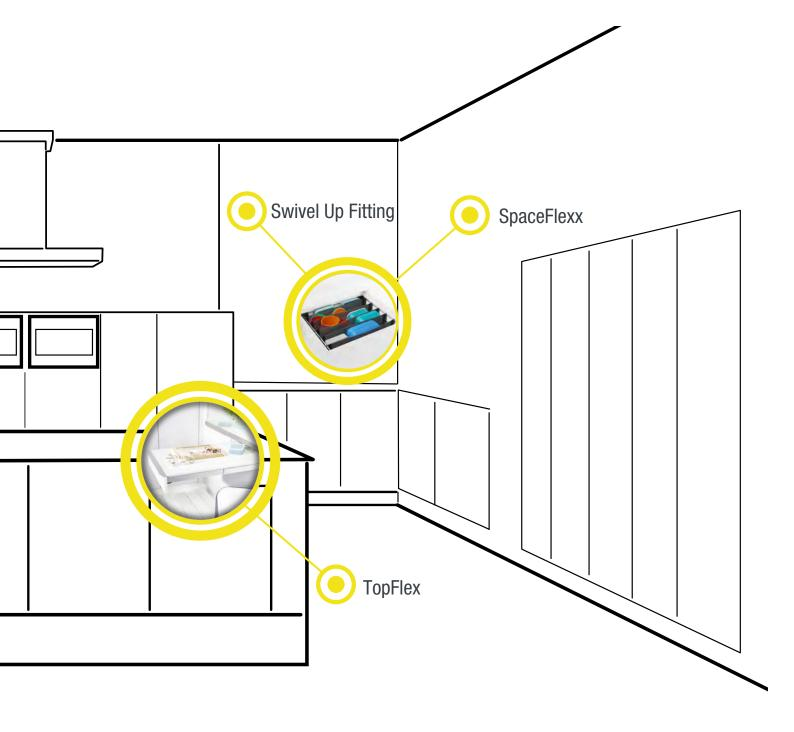
Flaunting, Kesseböhmer eRunners, the complete set comes out and closes smoothly giving a feel of luxury in the cabinet whether it be in your Kitchen or Bathroom where transparency and hygiene is the key.







HESSEBÖHMER ACCESSORIES & SE



Totally practical! Who would not want to cook like a professional?

A well-equipped, professional looking kitchen is a step in the right direction. It should combine practicality with stylish design.

PECIALS

iMove INTELLIGENT MOVEMENT

- KESSEBÖHMER -



The iMove fills a gap in the market and its potential for success is based on the law of supply and demand. Before starting development on the iMove, we commissioned extensive research on how people use wall units. The results were clear.

What most people store in their wall units is

- 1. Crockery and glasses
- 2. Food, including oils, spices, nibbles and treats.

The iMove was purpose-designed for perfect storage of these


two categories. The basic idea is to split storage functionality between the fixed bottom shelf and the mobile iMove upper shelves. It makes sense to store heavy stacks of plates, for example, on the lower shelf of a wall unit and store the lighter food items, like packets of cereal, at the top in the iMove. It's a logical arrangement and both sorts of items are easy to reach.











iMove · Single Tray

Installation situation

Dimensions (mm)		Hinged door	FREEfold
Hinge protrusion	< 25	> 25	-
Installation height, hinge	65	65	-
Installation depth, iMove	57	57	82
Installation height, iMove * Carcase heights vary with the indi	25 ividual installation situations.	80	25
Clear inside depth, carcase	270	270	295
Minimum height, carcase*	520	580	650

iMove set single tray

Including fixings:

8 x wood screws 4.5 x 50 mm

 $1 \ x \ drilling \ template$

including side cover caps



Carcase width (mm)	Clear inside width (mm)	Dimensions B x D x H (mm)	Colour	Art. no.
600	562-568	565 x 267 x 380	Anthracite	021702 9846
900	862-868	865 x 267 x 380	Anthracite	021706 9846



iMove · Double Tray

Installation situation

Dimensions (mm)		Hinged door	FREEfold
Hinge protrusion	< 25	> 25	-
Installation height, hinge	65	65	-
Installation depth, iMove	57	57	82
Installation height, iMove * Carcase heights vary with the indi	25 ividual installation situations.	80	25
Clear inside depth, carcase	270	270	295
Minimum height, carcase*	710	770	710

iMove set double tray

Including fixings: 8 x wood screws 4.5 x 50 mm 1 x drilling template including side cover caps



Carcase width (mm)	Clear inside carcase width (mm)	Dimensions (mm) B x D x H	Art. no.
600	562-568	565 x 267 x 565	021712 9846





LINERO MosaiQ VERSATILE, VARIABLE, EYE-CATCHING DESIGN

— KESSEBÖHMER ————











LINERO MosaiQ is flexible and versatile, offering users a

huge choice for configuring the space between the worktop and the wall units. The multi-functional, anodised aluminium rail can be either screwed or glued to the wall, making it ideal for glass splashbacks too. Used as a light strip, it casts a warm-toned, indirect light over the attached elements.

The MosaiQ shelf elements are hung on below the rail or clipped on above it. The shelf elements come in a choice of three heights and two widths. Horizontal strips on the shelf elements accentuate the design. The three sophisticated grey tones of the

matt, tactile coating were chosen in consultation with experts at a well-known design institute. Functional elements include various hooks and single and double roll holders. There is also a specially designed knife block and holders with an angled bases, for example, to take a pot of herbs. LINERO MosaiQ has been launched with ten core applications which users can mix and match as they please. It's the perfect way to make the most of the midway space in kitchens and bathrooms. LINERO MosaiQ elements and LINERO 2000 elements are compatible when they are attached below the rail.



Art. No. Dimensions (mm)

Aluminium rail set LINERO MosaiQ

1 aluminium rail 2 end caps

1 connector

Connectors to screw onto wall

BxDxH

600 x 32.9 x 41.5 900 x 32.9 x 41.5

1,200 x 32.9 x 41.5 1,500 x 32.9 x 41.5

0089009845

0089019845 0089029845 0089039845

Universal shelf 140

LINERO MosaiQ

BxDxH

350 x 110 x 140

0089129844

Storage area:

350 x 107



Universal shelf 200

LINERO MosaiQ

BxDxH

350 x 110 x 200

0089139844

Storage area: 350 x 107



Universal shelf 300 LINERO MosaiQ

BxDxH

350 x 110 x 300

0089149844

Storage area: 350 x 107



Universal shelf 200 with rail LINERO MosaiQ

BxDxH

350 x 110 x 200

0089189844

Storage area: 350 x 107



Universal shelf 300 with rail LINERO MosaiQ

BxDxH

350 x 110 x 300

0089199844

Storage area : 350 x 107





Art. No.

Dimensions (mm)

0089279844

BxDxH 350 x 110 x 300 Memo board 300 LINERO MosaiQ

Magnetic blackboard

Storage area: 350 x 107

(glass surface with shelf, holds magnets, wi-

pe-clean)



0089089844

BxDxH 350 x 155 x 120 Paper roll holder LINERO MosaiQ

for kitchen paper rolls up to 295 mm wide



0089099844

BxDxH 350 x 110 x 300 **ROLLINERO** foil roll holder

for clingfilm and foil rolls up to 330 mm

wide



0089069844

BxDxH 350 x 45 x 200 Magnetic knife block LINERO MosaiQ

Finish: Plastic, black/grey



0089109003

BxDxH 135 x 135 x 156 Container/herb pot LINERO MosaiQ

incl. removable dividers

Material: ABS, UV-resistant, food safe

and dishwasher safe



0089119003

BxDxH 116 x 115 x 56 Shallow dish LINERO MosaiQ

 ${\it Material: ABS, UV-resistant, food safe}$

and dishwasher safe

	Dimensions (mm)	Art. No.	
Top-mounted towel rail LINERO MosaiQ insert from above	BxDxH 350 x 77 x 10	0089209844	
Towel rail LINERO MosaiQ insert from below	BxDxH . 350 x 77 x 46	0089219844	
Double hook LINERO MosaiQ	BxDxH 85 x 44 x 38	0089229844	
Hook strip LINERO MosaiQ	BxDxH 250 x 44 x 38	0089239844	
Top-mounted shelf 235 LINERO MosaiQ insert from above	BxDxH 235 x 107 x 8	0089249844	
Top-mounted shelf 350 LINERO MosaiQ insert from above	BxDxH 350 x 107 x 8	0089259844	
Top-mounted shelf 585 LINERO MosaiQ insert from above	BxDxH 585 x 107 x 8	0089269844	
Shelf insert, smoked glass LINERO MosaiQ Available in a choice of widths to fit shelf elements	BxDxH 235 x 106.5 x 4 350 x 106.5 x 4 585 x 106.5 x 4	0089310000 0089320000 0089330000	



FineLine LiniQ

PERFECTION IS IN THE DETAIL







Nordic ash 0378







Ash black 0368

Practical and sophisticated

FLEXIBLE DIVIDING

KESSEBÖHMER —

THE NEW "FINELINE LINIQ" FITTING SYSTEM WAS DEVELOPED WITH THE AIM OF REDUCING COMPLEXITY AS MUCH AS POSSIBLE.

The kits, preconfigured as sets for the interior fitting out of pullouts and drawers, are presented in three colours: Nordic ash and Ash black. There are benefits to this system for logistics and for presentation, both resulting from the reduction in different versions. Thanks to the homogenous and consistent look, there is no irritating colour contrast showing through from the base of the drawer. The sets can be used either for chamfered drawer frames or for straight-edged frames.

CUTLERY INSERTS



For 300 mm cabinet width

Art. no. Dimensions (mm)

WxDxH

009200 0378 150 x 472 x 43

009200 0368

009201 0368

FineLine LiniQ multifunctional insert

For 300 mm cabinet width

Colour code:

0378 Nordic ash

Ash black 0368



For 400-450 mm cabinet width

WxDxH 009201 0378

260-460* x 472 x 43

Cutlery insert FineLine LiniQ

For 400-450 mm cabinet width

*min. max. clear

inside drawer width

Colour code:

0378

0368

Nordic ash Ash black



For 500-600 mm cabinet width

009202 0378

009202 0368

WxDxH

385-610* x 472 x 43

Cutlery insert

incl. multifunctional insert

FineLine LiniQ

For 500-600 mm cabinet width

*min. max. clear

inside drawer width

Colour code: Nordic ash

0378

Ash black 0368



For 800-900 mm cabinet width

009203 0378 009203 0368 WxDxH

580-935* x 472 x 43

Cutlery insert

incl. multifunctional inserts

FineLine LiniQ

For 800-900 mm cabinet width


*min. max. clear

inside drawer width

Colour code:

Nordic ash 0378

Ash black 0368



For 1000-1200 mm cabinet width

WxDxH 009204 0378

009204 0368

900-1250* x 472 x 43

Cutlery insert

incl. multifunctional inserts

FineLine LiniQ

For 1000-1200 mm cabinet width

*min. max. clear

inside drawer width

Colour code: Nordic ash

0378

Ash black

F = options for inserting functional elements

■ ■ ■ ■ KESSEBÖHMER ACCESSORIES & SPECIALS

FineLine LiniQ is suitable for all conventional drawer systems with an internal depth of at least 472 mm. For the Grass Nova pro an additional depth extension of 7 mm is required.

MULTIFUNCTIONAL INSERTS



F = options for inserting functional elements

Example: 009204 0378 (cutlery insert 1000-1200 mm width)

Dimensions (mm)

Art. no.

Cross-shaped divider

FineLine LiniQ

suitable for the multifunctional insert

Colour code:

Nordic ash 0378 Ash black 0368 WxDxH

137 x 472 x 37.5

009205 0378 009205 0368



Spice insert, slanted

FineLine LiniQ

3-level,

suitable for the multifunctional insert

Colour code:

Nordic ash 0378 Ash black 0368 WxDxH

137 x 472 x 26

009168 0378 009168 0368



Knife block

FineLine LiniQ

suitable for the multifunctional insert

Colour code:

Nordic ash 0378 Ash black 0368 WxDxH

137 x 472 x 26

009169 0378 009169 0368



Foil dispenser FineLine LiniQ

with two aluminium lids suitable for the multifunctional insert

Colour code:

Nordic ash 0378 Ash black 0368 WxDxH

137 x 472 x 45

009210 0378 009210 0368



DEPTH EXTENDERS



Art. no. Dimensions (mm)

Filler piece (depth extender)
WxDxH for GRASS Nova pro

009208 0378 600 x 7 x 49 up to cabinet width 600 mm

009208 0368

009209 0378 1200 x 7 x 49 up to cabinet width 1200 mm

Colour code:

Nordic ash 0378 Ash black 0368





Art. no. Dimensions (mm) Depth extension

009207 0378 1200 x 150 x 49 for drawer widths up to 1200 mm **009207 0368**

Colour code:
Nordic ash 0378
Ash black 0368

PULL-OUT DIVIDERS

Dimensions (mm)

Art. no.

Wooden box with grip holes FineLine LiniQ

Wooden box, square, with grip holes

(Note: 2 square wooden boxes equal the depth

WxDxH

236 x 472 x 120

009171 0378

009171 0368

Colour code:

Nordic ash 0378 Ash black 0368

FineLine LiniQ

WxDxH

236 x 236 x 120

009172 0378

009172 0368

Colour code:

Nordic ash 0378 Ash black 0368

of a normal wooden box)

Metal divider with grip holes

FineLine LiniQ

For wooden box

Colour code:

WxDxH

225 x 99 x 102

009195 9844

Graphite black 9844

Plate rack

WxDxH

340 x 180 x 191

009197 0378

009197 0368



Colour code:

adjustable

Nordic ash 0378 Ash black 0368



This range is suitable for front pull-outs! Because of their partially reduced inside depth, inside pull-outs must be considered separately.



without SpaceFlexx®



SPACE FLEXX

THE FLEXIBLE ORGANISATION SYSTEM FOR STORAGE CONTAINERS AND MORE



GOODBYE CHAOS!

Made possible by the new flexible and elastic divider, nesttex®: chaos in the drawer is a thing of the past!

Never again disorganised storage containers and lots more!

- nesttex®, the flexible divider adjusts itself to the stored goods.
- No more tipping over or falling out.
- Find and reach whatever you need, straight away.
- Optimum overview thanks to transparent viewing zones in the nesttex[®].



Only original with nesttex® inside!

The nesttex® divider is based on a special high-tech textile and is made in Germany. nesttex® dividers are, of course,

machine washable.





with SpaceFlexx®



FLEXIBLE. It doesn't matter if the drawer is 90 cm wide or more (see picture above): SpaceFlexx fits in any drawer with at least 60 cm front panel width (see picture on the right).

SpaceFlexx is impressive with its optimum use of storage space, adjusting itself perfectly to the stored goods and the drawer.



Set SpaceFlexx

consisting of:

1 frame

5 flexible nesttex® dividers

Delivery in attractive PoS packaging. Languages on the packaging:

WxDxH	Item no.
472/520 x 422 x 130	005361 0005
472/520 x 452 x 130	005364 0005
472/520 x 472 x 130	005360 0005
472/520 x 522 x 130	005362 0005
472/520 x 452 x 130	005365 0005
	472/520 x 422 x 130 472/520 x 452 x 130 472/520 x 472 x 130 472/520 x 522 x 130

^{*}Space Flexx has a width setting of 472 or 520 mm for optimum adjustment to the drawer.







EXTRA WORKING SPACE ON CALL: TopFlex.

KESSEBÖHMER -

Tucked neatly away behind a drawer front, this sturdy, cantilevered pull-out table is ready to use whenever you need the extra working space. The two worktop sections pull outwards and upwards to create a highly practical table. And it disappears back into the base unit within seconds.

Worktop extension fitting TopFlex

cabinet width (W)
450-900 mm
Art. No.
2313250102

Set components complete, excluding table panels cantilevered Max. load capacity: $30\ kg$

- Applicable for inside cabinet width of 450-900 mm
- Inside cabinet depth = minimum 500 mm








Swivel Up Fitting

all components in white

installation height

[mm] ≥	for any width	
	set no.	
444	0053009010	
444	0033009010	


usable height: 280 mm swivel depth: 425 mm Max. load capacity: 8 kg



K-LINE side

SOLUTIONS FOR THE UTILITY ROOM

KESSEBÖHMER —



002146 9846 560 l

Length 560 mm

1073 mm

Rail-Set

consisting of:

2 rails

4 cover caps

Colour number:

Anthracite 9846



002148 9846

002144 9846

350 x 110 x 65

Tray

Colour number:

Anthracite 9846



002149 9846

350 x 110 x 65

Tray

with Railing

Colour number: Anthracite 9846



002150 9846

350 x 45 x 60

Support strip with 4 hooks

consisting of:

4 hooks

1 Support strip

Colour number:

Anthracite 9846

	Dimensions	Item no.	
Hook Rail with 5 hooks Colour number: Anthracite 9846	350 x 32 x 50	002156 9846	
Paper Roll Tray Colour number: Anthracite 9846	350 x 120 x 65	002154 9846	
Roll Tray ROLLINERO with tear-off edge Colour number: Anthracite 9846	350 x 145 x 70	002155 9846	
Carrying Box for cleaning products consisting of: 1 Carrying Box 1 Support strip Colour number: Anthracite 9846	442 x 160 x 315	002151 9846	
Support strip with box consisting of: 1 Box (294 mm) 1 Support strip Colour number: Silver 0102 Anthracite 9846	350 x 138 x 95	002152 0102 002152 9846	
Support Strip with two boxes consisting of:	440 x 116 x 95	002153 9846	

2 Boxes (147 mm)

1 Support strip

Colour number: Anthracite

9846

2 Lids



K-Line accessories



Item no. Dimensions

Length 350 mm

Hook Rail side mounted with 5 hooks

Colour number: Anthracite 9846



Length **002158 9846** 350 mm

Hook Rail top mounted with 5 hooks

Colour number: Anthracite 9846



002159 9846 150 x 70 x 63

Holder for vacuum cleaner hose or recycling collection bag

Colour number: Anthracite 9846



002160 9846 255 x 140 x 300 Uto

Utensil Box

Colour number: Anthracite 9846

K-Line accessories

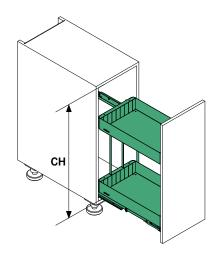
	Dimensions	Item no.	
Shelf-Set for beverage crates			MARKET STATE OF THE STATE OF TH
600 mm	557 x 355 x 95	238361 9846	WAS SHOWN
consisting of:			The same
1 Tray			11/39000
2 Support metal plates			
2 Safety pins			1
Colour number: Anthracite 9846			
Laundrytray-Set consisting of: 2 Laundry trays 1 Accessory bag Colour number: Silver 0102 Anthracite 9846	470 x 85	238362 9846	7
Support for ironing board or ladder consisting of: 1 Support 1 Accessory bag	135 x 315 x 20	238363 9846	
Colour number: Anthracite 9846			

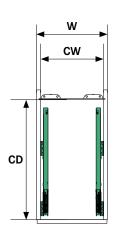


K-LINE base

THE NARROW PULL-OUT







Cabinet internal depth:	CD	≥ 477 mm
Cabinet internal height:	СН	≥ 523 mm
Payload:		28 kg

K-Line base, partly mounted

consisting of:



2 Trays

2 Connector assemblies

1 Rail Set



2 Inlay mat

11	11//
	SOFTSTOPPPLUS
-//	



Anthracite

Cabinet width (W)	Inner cabinet width (CW)	PU	
200 mm	162-168	1 Piece	002141 9846
300 mm	262-268	1 Piece	002142 9846

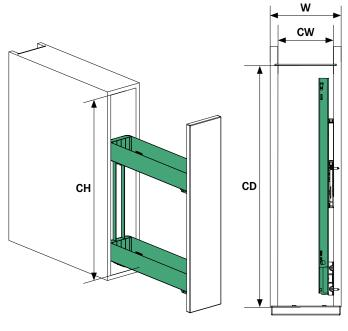


NO.15 3D-X K-LINE

TURNS THE GAP INTO SPACE

KESSEBÖHMER —





Cabinet internal depth:	CD	≥ 489 mm
Cabinet internal height:	СН	≥ 525 mm
Payload:		12 kg

No.15 3D-X K-Line, partly mounted

consisting of:

- 2 Trays
- 1 Connector assembly
- 1 Rail Set
- 2 Front connectors
- 2 Inlay mats



Anthracite

Cabinet	
width	

Inner cabinet

width (CW)

PU

150 mm

≥ 112

1 Piece

002140 9846

K-Line-Divider

applicable from ≥150 cabinet inner width

PU

100 Pieces

002165 7500



Colour number: Anthracite 7500

push-to-open (PTO) Typ II

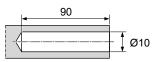
Drill-in ejector

22-34 N

Can also be used with PTO housing (272075 7035)

Grey 7035 Anthracite 7500 White 9966








PTO housing

for screw fixing

Grey 7035 Anthracite 7500 White 9966


272075 7035 272075 7500 272075 9966





K-LINE TRAYS

DISPENSA AND DISPENSA JUNIOR



K-Line-Trays

			Anthracite
Cabinet width	Inner cabinet width (CW)	PU	
300 mm		2 Pieces	002163 9846
300 mm		3 Pieces	002164 9846
400 mm		2 Pieces	002168 9846
400 mm		3 Pieces	002169 9846

K-Line-Divider

PU

applicable from ≥150 cabinet inner width 100

100 Piece **002165 7500**

Colour number: Anthracite 7500







YouK

NEW PERSPECTIVES

KESSEBÖHMER -



Technical Support

Short-URL: https://kbgo.to/supe



Product Information

Short-URL: https://kbgo.to/yoke





CONTEMPORARY DESIGN WITH FRESH TRANSPARENCY

– KESSEBÖHMER ———

CONTEMPORARY LADDER FRAME DESIGN

YouK reflects on the bare essentials with its simplicity.

SIMPLY COHERENT GRIDS

For more assured planning and installation

SOLID AND RESISTANT

Due to the surface with Teflon content, the solid steel construction always retains as-new appearance.

EXTREMELY EASY ASSEMBLY

YouK is quickly assembled in just a few steps without any complicated technology.

CAN BE USED IN ANY LIVING SPACE

Ideal due to the variety of additional options.

SUSTAINABLE AND DURABLE

An existing YouK easily expandable over time.





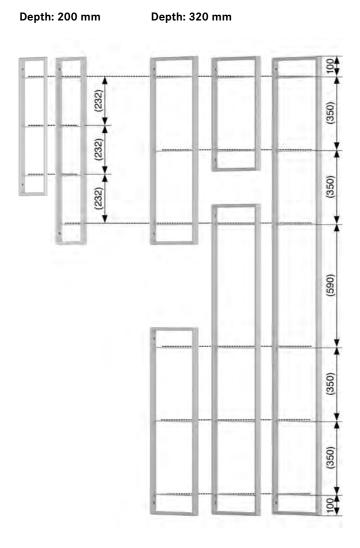


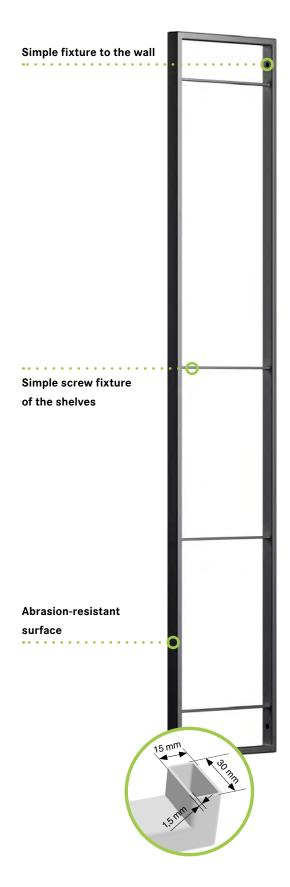


COSINESS IN THE KITCHEN, THE KITCHEN IN THE LIVING ROOM.

Rooms merge into a modern living space without borders. The industrial style of the flexible but compelling YouK shelving unit suits this well as it adds functional highlights to any area.

In the kitchen or office, as a wall unit, in the bathroom or as a wardrobe.



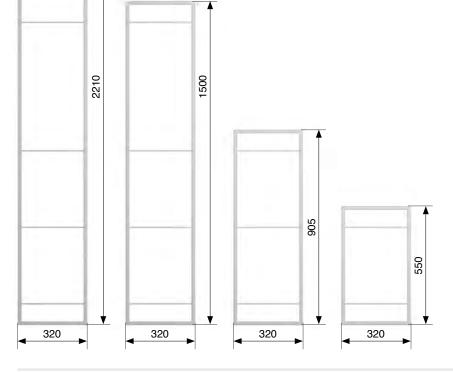


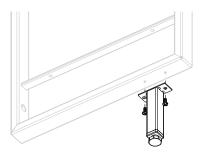
THE VARIOUS GRIDS PROVIDE DIFFERENT HEIGHTS TO PLAY AROUND WITH IN COMBINATION WITH THE CUSTOMER'S CHOICE OF SHELVES (NOT INCLUDED) AND SHELF THICKNESSES.

YouK ladders can be placed on the floor or hung on the wall with screws and various different heights can be combined with each other.

YouK ladders

Ladder height (mm)	er height Depth (mm) 320	PU piece	Product code Jet black					
550	320	1	236750 9873					
905		1	236754 9873					
1500		1	236758 9873					
2210		1	236762 9873					

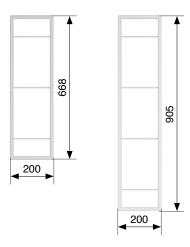




Adjustable foot

Foot height (mm)	PU piece	Product code Jet black
100	1	237023 9873

For ledder depth 320 mm



YouK ladders

Ladder height (mm)	Depth (mm)	PU piece	Product code Jet black					
668	200	1	236746 9873					
905	200	1	236748 9873					

QUALITY – OUR PRODUCTS WORK! OUR WORKMANSHIP IS PRECISE! **OUR PRODUCTS ARRIVE** RIGHT ON TIME!











ISO 9001















	• • •																					
٠																						ì
				H			፥	:	i	፥	:	:	:		i		፥		፥		፧	
Ŀ		•	• •	• •	• •	۰	•	٠.	۰	٠	٠	۰	۰	٠	:	:	:	:	፥	:	:	
	•	٠		۰	ij	:	•		:	:	፥	۰	•	:	:	:	:	ŧ	፥	፥		Ī
				:	:				i	፥	i		:	:	:	:	:	i	፥	፥	:	Ì
Ŀ	:::	:	::	::	::	:	:		:	፥	፥	:	:		:	፥	፥	፥	፥	፥	:	İ
H				H	H	:	:		፥	፥	፥	፥		I	:	፥	፥	፥	፥	፥	::	Ī
				H	::	:	:		:	፥	፥	:	:	ı	:	:	:	:	፥	፥	:	Ī
		:		H	:	:	:		:	:	ŧ	:		Ī	:	:	:	:	:	:	:	Ī
																-			ı			٠
••	•••	•	•••	• •	• •	۰	•	• •	۰	۰	۰	۰	• •	•	۰	•	۰	۰	۰	۰	• •	•



QUALITY WE FEEL STRONGLY ABOUT OUR PRODUCTS.

We want you to enjoy using them throughout their long service lives. This is why we subject them to exhaustive quality, endurance and safety tests. We achieve high and lasting quality through strict quality manage ment with continuous monitoring and testing. The effective forces, tight manufacturing tolerances and movement distances are all sensor checked. The spring forces generated in the fittings are monitored to ensure that the high-precision movement sequences and dimensional accuracy in the adjustment range are maintained within tight tolerances. Only then are we satisfied and sure that our products will deliver what we have promised.

Our manufacturing processes are certified to demonstrate that we can meet product specifications. We set a high priority on durable, high quality materials and on high precision processing during our manufacturing processes. Samples from each batch are subjected to endurance tests. In addition, we use continuous camera-based process monitoring and maintain high occupational safety standards for our employees.

Our R&D engineers use the most advanced technical design aids and develop products that will be manufactured using the latest process technologies. The highest level of user-friendliness and convenience is a very high priority from the start. It's an ongoing challenge for us to combine outstanding engineering with elegant, aesthetically pleasing design. And we're naturally delighted if this symbiosis wins us awards.



www.kesseboehmer.co.in



https://kbgo.to/inpl



Kesseböhmer Experience Centre

2nd Floor, B Zone, Baner Pune – Mumbai Highway Pune – 411045 Customer Care Number +91 7719911666 | www.kesseboehmer.co.in